## 

# TH11 series



#### **Product Segments**

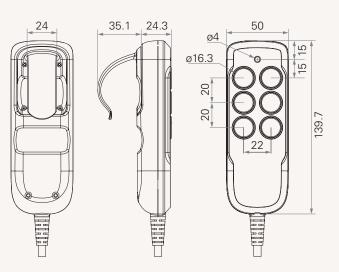


Connected actuators Maximum available buttons Color Option LED indication 1~3 6 black or grey safety key

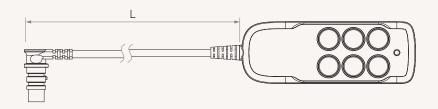
#### Drawing

series

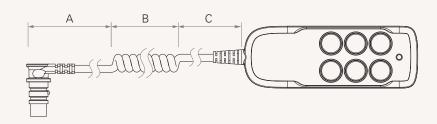
Standard Dimension (mm)



Dimension with Cable Length Code 1



Code 2



#### Cable Length (mm)

#### CODE

1	Straight, L=1500	of TiMOT a specific
2	Coiled, A=1000, B=200, C=200	Due to co

#### Terms of Use

The user is responsible for determining the suitability of TiMOTION products for a specific application.

Due to continuous development in order to improve our products, TiMOTION products are subject to frequent modifications and changes without prior notice.

TiMOTION reserves the right to discontinue the sale of any products displayed on its website or listed in its catalogue or other written materials drawn up by TiMOTION.



## TH11 Ordering Key

## **NOTION**

### TH11

Number of Actuators	1 = 1	2 = 2	3 = 3
Plug	1 = DIN 5pin, for TDC		5 = RJ 10pin,180°, for TC6/TC9/extension cable
	2 = DIN 8pin, for TC2/T	TC3/TC7	A = Customized
	4 = DIN 8pin, 180°, for extension cable		
Color	1 = Black		2 = Grey (Pantone 428C)
	Note : Standard is grey (Pantone 428C), including upper and lower case; if there's specific request, it needs to specify		
Safety Key	0 = Without		1 = With
Hook Type	1 = Standard		2 = Magnetic
Key Definition	01~27 = See appendix*	÷	AA = Customized
	Note : please contact T	TIMOTION before making an o	order