## **Goodrive 20 Series**

Vector Control VFD

Your Trusted Industry Automation Solution Provider





Y9/1-07(V1.0)



Service line: 86-755-23535967 E-mail:overseas@invt.com.cn Website:www.invt.com

SHENZHEN INVT ELECTRIC CO., LTD.

SVG

INVT Guangming Technology Building, Songbai Road, Matian, Guangming District, Shenzhen, China

Industrial Automation:

Servo & Motion Control

• Solar Pump Controller • UPS

• Motor & Electric Spindle

• PLC

66003-00138

• HMI Intelligent Elevator Contral System

Traction Drive

Online Energy Management System

New Energy Vehicle Electric Control System

Electric Power:

INVT Copyright.
Information may be subject to change without notice during product improving.










Introduction	2
Features	3
Optimized structure design	3
Excellent performance	4
Multi-function and easy to use	5
Reliable QA	8
Applications	10
Technical specifications	11
Selection·····	12
Type designation key	12
Rated parameters	12
Standard wiring	13
Installation dimension	13

Optional parts ...... 17





# / Introduction

Goodrive20 series VFDs feature excellent drive and control performance for using of sensorless vector control technology, and improve usability and reliability for the enriched hardware configurations and software functions, meeting different industrial applications.







## / Features

### Optimized structure design

Optimized spare utilization, models (≥18.5kW) is much smaller than existing VFDs.

### Size compared with GD200A

Power Rate	Size of GD20 (W*H*D)	Size of GD200A (W*H*D)	Size decreased than GD200A
18.5kW	200*340.6*184.3	230*342*216	26%
22kW	200*340.6*184.3	255*407*245	51%
30kW	250*400*202	255*407*245	21%
37kW	250*400*202	270*555*325	59%
45kW	282*560*238	270*555*325	23%
55kW	282*560*238	270*555*325	23%
75~110kW	338*554*329.2	325*680*365	24%

Mini design for VFDs (≤ 2.2kW); abreast installation of multiple VFDs, reducing installation space



Flexible installation ways

VFDs (≤ 2.2kW) support wall mounting and rail mounting.



ATEA

Rail mounting

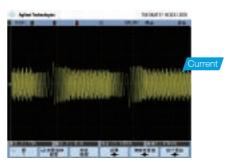
Wa**ll** mounting

VFDs (≥4kW) support wall mounting and flange mounting.



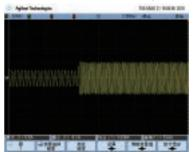
### **Excellent Performance**

### Excellent vector control performance

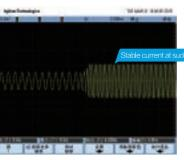


Current waveforms in vector control mode with 50Hz and full load

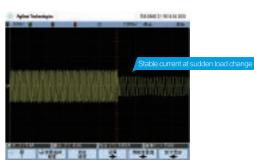
### Excellent motor drive performance



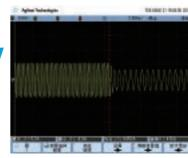
Current waveforms when sudden loading in V/F control mode with 2Hz and full load



Current waveforms when sudden loading in vector control mode with 0.5Hz and full load

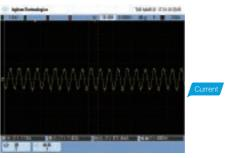


Current waveforms when sudden unloading in V/F control mode with 2Hz and full load

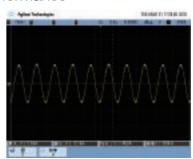


Current waveforms when sudden unloading in vector control mode with 0.5Hz and full load

### Excellent high-frequency running performance



Current waveforms when sudden loading in vector control mode with 0.5Hz and full load



Current waveforms when sudden unloading in vector control mode with 0.5Hz and full load

### Multi-function and easy to use

DC reactors are built-in VFDs ≥18.5kW




The braking unit is built-in and standard for VFDs ≤37kW but optional for VFDs of 45-110kW.

Dynamic braking can be implemented by only configuring braking resistors, reducing occupation space.



VFDs (380V; ≥4kw) support the DC bus sharing solution.

Dynamic braking can be implemented by only configuring braking resistors, reducing occupation space.



### Built-in Safety Torque Off function


GD20 series VFD support Built-in Safety Torque Off function, and passed the certification as followed:

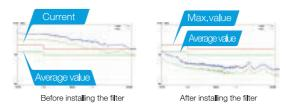
Model	Certification standard and grade								
	IEC 6	61508	EN/ISO	13849-1	EN954-1				
-S2:0.4~2.2kW -2:0.4~0.75kW -4:0.75~2.2kW	SIL	2	PL	d	Category	3			
-2:1.5~7.5kW -4:4~110kW	SIL	3	PL	е	Category	3			

### C3 and C2 filters

C3 filters are built in VFDs (3PH; 380V; ≥4kW) and (3PH; 220V;  $\geqslant$ 1.5kW) by using J10 to determine the connection or disconnection. External C3 filters can be configured for VFDs (1PH; 220V; ≤2.2kW), (3PH; 380V; ≤2.2kW) and (3PH; 220V; ≤0.75kW).

External C2 filters are optional for all GD20 series VFDs.





Conductive interference test of the power supply terminals

C2 filter: EMC performance of the VFD achieves the limited usage

requirement in civil environment.

C3 filter: EMC performance of the VFD achieves the limited usage requirement in industrial environment.

### Support of external keypad

The membrane keypad are standard for VFDs (380V;  $\leq$ 2.2kW), which also support external LED keypads. The keypads for VFDs (3PH; 380V; ≥4kW) can be used as external keypads.

GD20 series VFDs can be configured with LED keypad which has the data copy function to upload or download the parameters.





Pluggable design for cooling fans, making maintenance easy



Goodrive20 Series Vector Control VFD

### invt

### Abundant software functions


Function	Used to	Remarks
RS485 communication	Read and modify VFD parameters through connection to the upper computer so as to control VFD running status.	Configured with RS485 communication interface
PID	Carry out PID operation on feedback signals to control VFD output frequency and improve target accuracy and stability. Applicable to pressure, flow and temperature process control.	Supports PID output polarity switching.
Motor parameter autotuning	Carry out rotation or static autotuning, improving control accuracy and response speed.	Classified into rotation autotuning and static autotuning.
Simple PLC function	Change the running frequency and direction automatically according to the running time set by simple PLC to meet process requirements.	Supports multiple running modes.
Multi-step speed control	Meet the speed control requirements in different periods of time.	A maximum of 16 steps can be divided for multi-step speed control.
Multiple V/F curve settings	Meet the requirements of energy-saving operation for fans and water pumps and of various variable frequency power supplies; adapt to different load applications.	Linear, multi-dot, multi-power and V/F separation settings, implementing flexible setting of V/F curves.
Virtual terminals	Take external signals as local virtual I/O to reduce hardware configuration.	Corresponding virtual terminal functions must be enabled in communication mode.
Delay of switching on and off	Provide more programming and control modes	Max. switching on/off delay is 50s
Uninterrupted running in instantaneous power off	Ensure uninterrupted running in instantaneous power off. Especially applicable to the situations with high requirements on continuous operation.	At transient voltage drop, the VFD can keep running by feedback energy without stop in valid time.
Various protection functions	Provide overall fault protection functions.	Various measures provided to protect against faults such as overcurrent, overvoltage, undervoltage, overheating, and overload, whose information can be saved.
Multiple braking modes available	Provide multiple braking modes, satisfying accurate and quick stop under different loads.	DC braking, flux braking, dynamic braking
Battery capacity display	Display the accumulative power consumption on the VFD without watthour meter.	VFD power consumption can be queried.

### Reliable QA

Goodrive20 is designed follow the IEC standards and passes the CE test.



Exact thermal design is made based on advanced thermal technology.



Goodrive20 Series Vector Control VFD

### invt

## Perfect and Reliable Test System Ensure Products Adapt Complicated Site Environments and Achieved ACT Certificate of TÜV SÜD

Experiment Type	Experiment Name	Classification				
		Package compression experiments				
		Package Resonance imaging and storage test				
		Package random vibration test				
	Packaging Experiments	Package dropping test				
		Package rolling test				
Mechanical Reliability Experiments		Package dumping test				
		Package inclined impact test				
	Impact Test	Half-sine shock test(working and non-working state)				
	Impact rest	Trapezoidal wave impulse test(non-working state)				
		Sinusoidal vibration test(working state)				
	Vibration Test	Random vibration test(working and non-working state)				
		Low temperature storage test				
		High temperature storage test				
	Temperature	Low temperature working test				
	Experiment	High temperature working test				
		Gradient temperature change test				
Climatic Environmental		Temperature impact test				
Reliability Test	Temperature	Constant temperature & humidity test				
	Humidity Test	Alternation temperature & humidity test				
	Salt Spray Test	Constant salt spray test				
		Alternation salt spray test				
	Low Air	Combined dry heat & low air pressure test				
	Pressure Test	Combined cold & low air pressure test				

### Remarks:

The full name of ACT is Acceptance of Client's Testing, which means the German TÜV SÜD admit the technology level of the lab and accept their separate testing data and test reports officially.



Electric Vibration System



Low Prssure Test Chamber& Constant temperature and humidity test chamber



Faster temperature chamber& Thermal Shock Test Chamber

## / Applications





















## / Technical specification

	Function	Specification		
Davissiansk	Input voltage (V)	1PH 220V (-15%)~240V(+10%) 3PH 220V(-15%)~240V(+10%) 3PH 380V (-15%)~440V(+10%)		
Power input	Input current (A)	Refer to the rated value		
	Input frequency (Hz)	50Hz or 60Hz, allowed range: 47~63Hz		
	Output motor capacity (kW)	Refer to the rated value		
D	Output current (A)	Refer to the rated value		
Power output	Output voltage (V)	0~input voltage, error<5%		
	Output frequency (Hz)	0~400Hz		
	Control mode	SVPWM, SVC		
	Adjustable-speed ratio	1:100		
	Speed control accuracy	±0.2% (SVC)		
	Speed fluctuation	± 0.3% ( SVC)		
Technical control feature	Torque response	<20ms (SVC)		
	Torque control accuracy	10%		
	Starting torque	0. 5Hz/150% ( SVC)		
	Overload capability	150% of rated current: 1 minute 180% of rated current: 10 seconds 200% of rated current: 1 second		
	Frequency setting method	Digital setting, analog setting, pulse frequency setting, multi-step speed running setting, simple PLC setting, PID setting, MODBUS communication setting Shift between the set combination and set channel.		
Running control feature	Auto-adjustment of the voltage	Keep a stable voltage automatically when the grid voltage transients		
	Fault protection	Provide comprehensive fault protection functions: over-current, over-voltage, under-voltage, over-heating, phase loss and overload, etc.		
	Analog input	1 (AI2) 0~10V/0~20mA and 1 (AI3) -10~10V		
	Analog output	2 (AO1, AO2) 0~10V/0~20mA		
	Digital input	4 common inputs, the Max. frequency: 1kHz; 1 high speed input, the Max. frequency: 50kHz		
Peripheral interface	Digital output	1 Y1 terminal output;		
	Relay output	2 programmable relay outputs RO1A NO, RO1B NC, RO1C common terminal RO2A NO, RO2B NC, RO2C common terminal Contactor capacity: 3A/AC250V		
	Mountable method	Wall and rail mountable		
Peripheral interface	Braking unit	Embedded		
	EMI filter	Optional filter: meet the degree requirement of IEC61800-3 C2, IEC61800-3 C3		
Others	Temperature of the running environment	-10~50°C Above 40°C, derate 1% for every additional 1°C.		
	Altitude	<1000m Above 1000m, derate 1% for every additional 100m.		
	Protective degree	IP20		
	Safety	Meet the requirement of CE		
	Cooling	Fan cooling		

## / Selection

## Type designation key

# $\frac{\text{GD20-055G-4-B-EU}}{1} \ \ \frac{2}{3} \ \ \frac{4}{4} \ \ \frac{5}{5}$

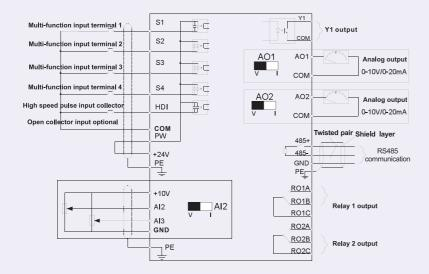
Key	No.	Detailed description	Detailed content
Abbreviation	1	Product abbreviation	GD20 is short for Goodrive20
Rated power	2	Power range+load type	055-55kW G: constant torque load
Voltage degree	3	Voltage degree	S2: AC 1PH 220V(-15%)~240V(+10%) 2: AC 3PH 220V(-15%)~240V(+10%) 4: AC 3PH 380V(-15%)~440V(+10%)
Additional information 1	4	Braking unit	B: With built-in braking unit for VFDs ≥45kW; Standard VFDs ≥45kW without built-in braking unit, B is not displayed
Additional information 2	(5)	Special function	EU: built-in Safety Torque Off function; Without EU, without the function

## Rated parameters

Model         Voltage degree         Output power (kW)         Input current (A)         Output current (A)           GD20-0R4G-S2         0.4         6.5         2.5           GD20-0R7G-S2         1PH 220V         1.5         15.7         7.5           GD20-2R2G-S2         2.2         24         10           GD20-0R4G-2         0.4         3.7         2.5           GD20-0R7G-2         0.75         5         4.2           GD20-1R5G-2         0.75         5         4.2           GD20-1R5G-2         3PH 220V         2.2         11         10           GD20-2R2G-2         3PH 220V         2.2         11         10           GD20-1R5G-2         5.5         21         20           GD20-1R5G-2         5.5         21         20           GD20-1R5G-2         7.5         31         30           GD20-1R5G-4         1.5         5.0         4.2           GD20-1R5G-4         2.2         5.8         5.5           GD20-1R5G-4         2.2         5.8         5.5           GD20-1R5G-4         4         13.5         9.5           GD20-785G-4         7.5         25         18.5					
GD20-0R7G-S2         1PH 220V         1.5         15.7         7.5           GD20-1R5G-S2         2.2         24         10           GD20-0R4G-2         0.4         3.7         2.5           GD20-0R7G-2         0.75         5         4.2           GD20-1R5G-2         1.5         7.7         7.5           GD20-2R2G-2         3PH 220V         2.2         11         10           GD20-5R5G-2         4         17         16         16           GD20-7R5G-2         5.5         21         20         20           GD20-7R5G-2         7.5         31         30         30           GD20-7R5G-2         7.5         3.4         2.5         5.5         4.2         5.5         4.2         5.5         5.5         21         20         4.2         5.5         31         30         30         30         4.2         5.5         31         30         30         4.2         5.5         4.2         5.5         4.2         5.5         5.5         5.5         5.5         5.5         5.5         5.5         5.5         5.5         5.5         5.5         5.5         5.5         5.5         5.5         5.5 <td< th=""><th>Model</th><th>Voltage degree</th><th>Output power (kW)</th><th>Input current (A)</th><th>Output current (A)</th></td<>	Model	Voltage degree	Output power (kW)	Input current (A)	Output current (A)
The first color of the first c	GD20-0R4G-S2		0.4	6.5	2.5
GD20-1R5G-52 GD20-2R2G-S2 GD20-0R4G-2 GD20-0R4G-2 GD20-0R7G-2 GD20-1R5G-2 GD20-1R5G-2 GD20-1R5G-2 GD20-2R2G-2 GD20-1R5G-2 GD20-2R2G-2 GD20-1R5G-2 GD20-5R5G-2 GD20-7R5G-2 GD20-7R5G-2 GD20-1R5G-4 GD20-0R7G-4 GD20-0R7G-4 GD20-0R7G-4 GD20-1R5G-4 GD20	GD20-0R7G-S2	4DLL000//	0.75	9.3	4.2
GD20-0R4G-2 GD20-0R7G-2 GD20-1R5G-2 GD20-1R5G-2 GD20-2R2G-2 GD20-2R2G-2 GD20-2R2G-2 GD20-3R5G-2 GD20-5R5G-2 GD20-5R5G-2 GD20-7R5G-2 GD20-7R5G-2 GD20-1R5G-4 GD20-1R5G-4 GD20-5R5G-4 GD20-5R5G-4 GD20-5R5G-4 GD20-5R5G-4 GD20-1R5G-4 GD20-01R5G-4 GD20-01R5G-4 GD20-01R5G-4 GD20-01R5G-4 GD20-030G-4 GD20-030G-4 GD20-037G-4 GD20-037G-4 GD20-045G-4 GD20-055G-4 GD	GD20-1R5G-S2	IPH 220V	1.5	15.7	7.5
GD20-0R7G-2 GD20-1R5G-2 GD20-2R2G-2 GD20-2R2G-2 GD20-004G-2 GD20-004G-2 GD20-7R5G-2 GD20-7R5G-2 GD20-1R5G-4 GD20-1R5G-4 GD20-5R5G-4 GD20-5R5G-4 GD20-5R5G-4 GD20-1R5G-4 GD20-011G-4 GD20-013G-4 GD20-013G-4 GD20-013G-4 GD20-037G-4 GD20-037G-4 GD20-037G-4 GD20-037G-4 GD20-037G-4 GD20-037G-4 GD20-037G-4 GD20-035G-4 GD20-0	GD20-2R2G-S2		2.2	24	10
GD20-1R5G-2 GD20-2R2G-2 3PH 220V 2.2 11 10 GD20-004G-2 4 17 16 GD20-5R5G-2 5.5 21 20 GD20-7R5G-2 7.5 31 30 GD20-0R7G-4 7.5 GD20-1R5G-4 7.5 GD20-2R2G-4 7.5 GD20-5R5G-4 7.5 GD20-5R5G-4 7.5 GD20-1R5G-4 7.5 GD20-01R5G-4 7.5 GD20-01R5G	GD20-0R4G-2		0.4	3.7	2.5
GD20-2R2G-2       3PH 220V       2.2       11       10         GD20-004G-2       4       17       16         GD20-5R5G-2       5.5       21       20         GD20-7R5G-2       7.5       31       30         GD20-0R7G-4       0.75       3.4       2.5         GD20-1R5G-4       1.5       5.0       4.2         GD20-2R2G-4       2.2       5.8       5.5         GD20-004G-4       4       13.5       9.5         GD20-7R5G-4       5.5       19.5       14         GD20-7R5G-4       7.5       25       18.5         GD20-011G-4       11       32       25         GD20-015G-4       15       40       32         GD20-015G-4       15       40       32         GD20-018G-4       3PH 380V       18.5       47       38         GD20-03G-4       30       70       60         GD20-03G-4       30       70       60         GD20-045G-4       45       98       92         GD20-05G-4       45       98       92         GD20-075G-4       55       128       115         GD20-075G-4       75       1	GD20-0R7G-2		0.75	5	4.2
GD20-004G-2       4       17       16         GD20-5R5G-2       5.5       21       20         GD20-7R5G-2       7.5       31       30         GD20-0R7G-4       0.75       3.4       2.5         GD20-1R5G-4       1.5       5.0       4.2         GD20-2R2G-4       2.2       5.8       5.5         GD20-004G-4       4       13.5       9.5         GD20-5R5G-4       5.5       19.5       14         GD20-7R5G-4       7.5       25       18.5         GD20-011G-4       11       32       25         GD20-015G-4       15       40       32         GD20-018G-4       3PH 380V       18.5       47       38         GD20-02G-4       22       51       45         GD20-030G-4       30       70       60         GD20-037G-4       37       80       75         GD20-045G-4       45       98       92         GD20-055G-4       55       128       115         GD20-075G-4       75       139       150	GD20-1R5G-2		1.5	7.7	7.5
GD20-5R5G-2       5.5       21       20         GD20-0R7G-4       0.75       31       30         GD20-1R5G-4       1.5       5.0       4.2         GD20-2R2G-4       2.2       5.8       5.5         GD20-004G-4       4       13.5       9.5         GD20-5R5G-4       5.5       19.5       14         GD20-7R5G-4       7.5       25       18.5         GD20-01IG-4       11       32       25         GD20-015G-4       15       40       32         GD20-018G-4       3PH 380V       18.5       47       38         GD20-022G-4       22       51       45         GD20-030G-4       30       70       60         GD20-037G-4       37       80       75         GD20-045G-4       45       98       92         GD20-055G-4       55       128       115         GD20-075G-4       75       139       150	GD20-2R2G-2	3PH 220V	2.2	11	10
GD20-7R5G-2 GD20-0R7G-4 GD20-1R5G-4 GD20-1R5G-4 GD20-1R5G-4 GD20-2R2G-4 GD20-2R2G-4 GD20-004G-4 GD20-5R5G-4 GD20-7R5G-4 GD20-011G-4 GD20-015G-4 GD20-018G-4 GD20-02G-4 GD20-030G-4 GD20-030G-4 GD20-037G-4 GD20-045G-4 GD20-045G-4 GD20-045G-4 GD20-055G-4 GD20-055G-4 GD20-075G-4 GD20-07	GD20-004G-2		4	17	16
GD20-0R7G-4       0.75       3.4       2.5         GD20-1R5G-4       1.5       5.0       4.2         GD20-2R2G-4       2.2       5.8       5.5         GD20-004G-4       4       13.5       9.5         GD20-5R5G-4       5.5       19.5       14         GD20-7R5G-4       7.5       25       18.5         GD20-011G-4       11       32       25         GD20-015G-4       15       40       32         GD20-018G-4       3PH 380V       18.5       47       38         GD20-022G-4       22       51       45         GD20-030G-4       30       70       60         GD20-037G-4       37       80       75         GD20-045G-4       45       98       92         GD20-055G-4       55       128       115         GD20-075G-4       75       139       150	GD20-5R5G-2		5.5	21	20
GD20-1R5G-4 GD20-2R2G-4 GD20-2R2G-4 GD20-004G-4 GD20-5R5G-4 GD20-5R5G-4 GD20-7R5G-4 GD20-011G-4 GD20-015G-4 GD20-018G-4 GD20-022G-4 GD20-030G-4 GD20-037G-4 GD20-045G-4 GD20-075G-4	GD20-7R5G-2		7.5	31	30
GD20-2R2G-4 GD20-004G-4 GD20-5R5G-4 GD20-5R5G-4 GD20-7R5G-4 GD20-011G-4 GD20-015G-4 GD20-018G-4 GD20-018G-4 GD20-02G-4 GD20-030G-4 GD20-037G-4 GD20-045G-4 GD20-055G-4 GD20-075G-4	GD20-0R7G-4		0.75	3.4	2.5
GD20-004G-4 GD20-5R5G-4 GD20-5R5G-4 GD20-7R5G-4 GD20-011G-4 GD20-015G-4 GD20-015G-4 GD20-018G-4 GD20-02G-4 GD20-030G-4 GD20-037G-4 GD20-045G-4 GD20-055G-4 GD20-075G-4	GD20-1R5G-4		1.5	5.0	4.2
GD20-5R5G-4       5.5       19.5       14         GD20-7R5G-4       7.5       25       18.5         GD20-011G-4       11       32       25         GD20-015G-4       15       40       32         GD20-018G-4       3PH 380V       18.5       47       38         GD20-022G-4       22       51       45         GD20-030G-4       30       70       60         GD20-037G-4       37       80       75         GD20-045G-4       45       98       92         GD20-055G-4       55       128       115         GD20-075G-4       75       139       150	GD20-2R2G-4		2.2	5.8	5.5
GD20-7R5G-4 GD20-011G-4 GD20-011G-4 GD20-015G-4 GD20-015G-4 GD20-018G-4 GD20-018G-4 GD20-02G-4 GD20-02G-4 GD20-030G-4 GD20-037G-4 GD20-037G-4 GD20-045G-4 GD20-055G-4 GD20-075G-4	GD20-004G-4		4	13.5	9.5
GD20-011G-4 GD20-015G-4 GD20-015G-4 GD20-018G-4 GD20-018G-4 GD20-02G-4 GD20-022G-4 GD20-030G-4 GD20-037G-4 GD20-045G-4 GD20-055G-4 GD20-075G-4	GD20-5R5G-4		5.5	19.5	14
GD20-015G-4     15     40     32       GD20-018G-4     3PH 380V     18.5     47     38       GD20-022G-4     22     51     45       GD20-030G-4     30     70     60       GD20-037G-4     37     80     75       GD20-045G-4     45     98     92       GD20-055G-4     55     128     115       GD20-075G-4     75     139     150	GD20-7R5G-4		7.5	25	18.5
GD20-018G-4     3PH 380V     18.5     47     38       GD20-022G-4     22     51     45       GD20-030G-4     30     70     60       GD20-037G-4     37     80     75       GD20-045G-4     45     98     92       GD20-055G-4     55     128     115       GD20-075G-4     75     139     150	GD20-011G-4		11	32	25
GD20-022G-4     22     51     45       GD20-030G-4     30     70     60       GD20-037G-4     37     80     75       GD20-045G-4     45     98     92       GD20-055G-4     55     128     115       GD20-075G-4     75     139     150	GD20-015G-4		15	40	32
GD20-030G-4     30     70     60       GD20-037G-4     37     80     75       GD20-045G-4     45     98     92       GD20-055G-4     55     128     115       GD20-075G-4     75     139     150	GD20-018G-4	3PH 380V	18.5	47	38
GD20-037G-4     37     80     75       GD20-045G-4     45     98     92       GD20-055G-4     55     128     115       GD20-075G-4     75     139     150	GD20-022G-4		22	51	45
GD20-045G-4     45     98     92       GD20-055G-4     55     128     115       GD20-075G-4     75     139     150	GD20-030G-4		30	70	60
GD20-055G-4     55     128     115       GD20-075G-4     75     139     150	GD20-037G-4		37	80	75
GD20-075G-4 75 139 150	GD20-045G-4		45	98	92
	GD20-055G-4		55	128	115
GD20-090G-4 90 168 180	GD20-075G-4		75	139	150
5522 5552	GD20-090G-4		90	168	180
GD20-110G-4 110 201 215	GD20-110G-4		110	201	215

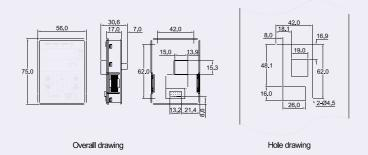
## / Standard wiring

### Wiring diagram of control circuit

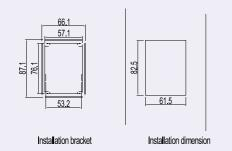


## / Installation dimension

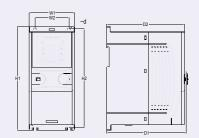
### External keypad dimension



Note: The external keypad can be 20 meters away from the VFD at most.



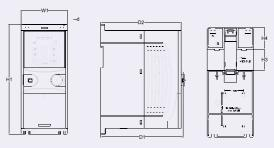
### VFD dimensions



Wall mounting of 0.75~2.2kW VFDs

### Dimensions (unit: mm)

Model	W1	W2	H1	H2	D1	D2	Hole (d)
GD20-0R4G-S2	80.0	60.0	160.0	150.0	123.5	120.3	5
GD20-0R7G-S2	80.0	60.0	160.0	150.0	123.5	120.3	5
GD20-1R5G-S2	80.0	60.0	185.0	175.0	140.5	137.3	5
GD20-2R2G-S2	80.0	60.0	185.0	175.0	140.5	137.3	5
GD20-0R4G-2	80.0	60.0	185.0	175.0	140.5	137.3	5
GD20-0R7G-2	80.0	60.0	185.0	175.0	140.5	137.3	5
GD20-0R7G-4	80.0	60.0	185.0	175.0	140.5	137.3	5
GD20-1R5G-4	80.0	60.0	185.0	175.0	140.5	137.3	5
GD20-2R2G-4	80.0	60.0	185.0	175.0	140.5	137.3	5



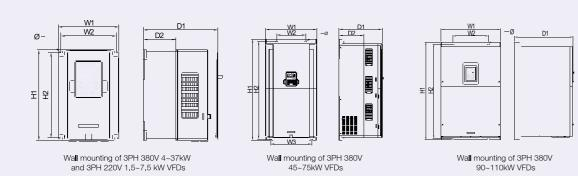
Rail mounting of VFDs of 1PH 220V/3PH 380V (≤2.2kW) and 3PH 220V (≤0.75kW)

### Dimensions (unit: mm)

Model	W1	W2	H1	H2	D1	D2	Hole (d)
GD20-0R4G-S2	80.0	160.0	35.4	36.6	123.5	120.3	5
GD20-0R7G-S2	80.0	160.0	35.4	36.6	123.5	120.3	5
GD20-1R5G-S2	80.0	185.0	35.4	36.6	140.5	137.3	5
GD20-2R2G-S2	80.0	185.0	35.4	36.6	140.5	137.3	5
GD20-0R4G-2	80.0	185.0	35.4	36.6	140.5	137.3	5
GD20-0R7G-2	80.0	185.0	35.4	36.6	140.5	137.3	5
GD20-0R7G-4	80.0	185.0	35.4	36.6	140.5	137.3	5
GD20-1R5G-4	80.0	185.0	35.4	36.6	140.5	137.3	5
GD20-2R2G-4	80.0	185.0	35.4	36.6	140.5	137.3	5

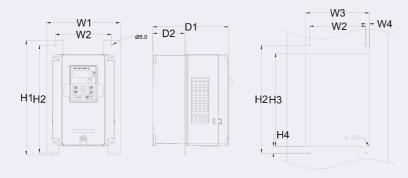
## / Installation dimension

### VFD dimensions

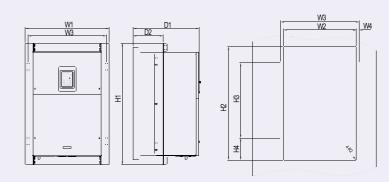


### Dimensions (unit: mm)

Model	W1	W2	W3	H1	H2	D1	D2	Hole (d)
GD20-1R5G-2	146.0	131.0	_	256.0	243.5	167.0	84.5	6
GD20-2R2G-2	146.0	131.0	_	256.0	243.5	167.0	84.5	6
GD20-004G-2	146.0	131.0	_	256.0	243.5	167.0	84.5	6
GD20-5R5G-2	170.0	151.0	_	320.0	303.5	196.3	113.0	6
GD20-7R5G-2	170.0	151.0	_	320.0	303.5	196.3	113.0	6
GD20-004G-4	146.0	131.0	-	256.0	243.5	167.0	84.5	6
GD20-5R5G-4	146.0	131.0	_	256.0	243.5	167.0	84.5	6
GD20-7R5G-4	170.0	151.0	_	320.0	303.5	196.3	113.0	6
GD20-011G-4	170.0	151.0	_	320.0	303.5	196.3	113.0	6
GD20-015G-4	170.0	151.0	-	320.0	303.5	196.3	113.0	6
GD20-018G-4	200.0	185.0	_	340.6	328.6	184.3	104.5	6
GD20-022G-4	200.0	185.0	_	340.6	328.6	184.3	104.5	6
GD20-030G-4	250.0	230.0	_	400.0	380.0	202.0	123.5	6
GD20-037G-4	250.0	230.0	_	400.0	380.0	202.0	123.5	6
GD20-045G-4	282.0	160.0	226.0	560.0	542.0	238.0	138.0	9
GD20-055G-4	282.0	160.0	226.0	560.0	542.0	238.0	138.0	9
GD20-075G-4	282.0	160.0	226.0	560.0	542.0	238.0	138.0	9
GD20-090G-4	338.0	200.0	_	554.0	535.0	329.2	_	9.5
GD20-110G-4	338.0	200.0	-	554.0	535.0	329.2	_	9.5



Flange mounting of 3PH 380V 4~75kW and 3PH 220V 1.5~7.5kW VFDs



Flange mounting of 3PH 380V 90~110kW VFDs

### Dimensions (unit: mm)

Model	W1	W2	W3	W4	H1	H2	НЗ	H4	D1	D2	Hole (d)	Nut
GD20-1R5G-2	170.2	131	150	9.5	292	276	260	6	167	84.5	6	M5
GD20-2R2G-2	170.2	131	150	9.5	292	276	260	6	167	84.5	6	M5
GD20-004G-2	170.2	131	150	9.5	292	276	260	6	167	84.5	6	M5
GD20-5R5G-2	191.2	151	174	11.5	370	351	324	12	196.3	113	6	M5
GD20-7R5G-2	191.2	151	174	11.5	370	351	324	12	196.3	113	6	M5
GD20-004G-4	170.2	131	150	9.5	292	276	260	6	167	84.5	6	M5
GD20-5R5G-4	170.2	131	150	9.5	292	276	260	6	167	84.5	6	M5
GD20-7R5G-4	191.2	151	174	11.5	370	351	324	12	196.3	113	6	M5
GD20-011G-4	191.2	151	174	11.5	370	351	324	12	196.3	113	6	M5
GD20-015G-4	191.2	151	174	11.5	370	351	324	12	196.3	113	6	M5
GD20-018G-4	266	250	224	13	371	250	350.6	20.3	184.6	104	6	M5
GD20-022G-4	266	250	224	13	371	250	350.6	20.3	184.6	104	6	M5
GD20-030G-4	316	300	274	13	430	300	410	55	202	118.3	6	M5
GD20-037G-4	316	300	274	13	430	300	410	55	202	118.3	6	M5
GD20-045G-4	352	332	306	13	580	400	570	80	238	133.8	9	M8
GD20-055G-4	352	332	306	13	580	400	570	80	238	133.8	9	M8
GD20-075G-4	352	332	306	13	580	400	570	80	238	133.8	9	M8
GD20-090G-4	418.5	361	389.5	14.2	600	559	370	108.5	329.5	149.5	9.5	M8
GD20-110G-4	418.5	361	389.5	14.2	600	559	370	108.5	329.5	149.5	9.5	M8
GD20-022G-4	200.0	185.0	_	340.6	328.6	184.3	184.3	104.5	184.3	104.5	6	184.3
GD20-030G-4	250.0	230.0	_	400.0	380.0	202.0	202.0	123.5	202.0	123.5	6	202.0
GD20-037G-4	250.0	230.0	_	400.0	380.0	202.0	202.0	123.5	202.0	123.5	6	202.0
GD20-045G-4	282.0	160.0	226.0	560.0	542.0	238.0	238.0	138.0	238.0	138.0	9	238.0
GD20-055G-4	282.0	160.0	226.0	560.0	542.0	238.0	238.0	138.0	238.0	138.0	9	238.0
GD20-075G-4	282.0	160.0	226.0	560.0	542.0	238.0	238.0	138.0	238.0	138.0	9	238.0
GD20-090G-4	338.0	200.0	_	554.0	535.0	329.2	329.2	_	329.2	_	9.5	329.2
GD20-110G-4	338.0	200.0	_	554.0	535.0	329.2	329.2	_	329.2	_	9.5	329.2

Note: In flange installation mode, the installation bracket is optional

## / Optional parts

### **External LED keypad**

Including the external keypads with or without the parameter copying function.



**Filter** 

Input filter: Control the electromagnetic interference generated from the VFD, please install close to the input terminal side of the VFD.

Output filter: Control the interference from the output side of the VFD, please install close to the output terminals of the VFD.





### Reactor

Input reactor: Improve the power factor of the input side of the VFD and control the higher harmonic current.

Output reactor: Prolong the effective transmitting distance of the VFD and control the sudden high voltage when switching on/off the IGBT of the VFD.



### **Braking resistor**

Auxiliary equipment for braking system, shorten the



### Membrane of heat releasing holes at the side

Apply to severe environment and improve protective effect.

Derate 10% of the machine.





